

<u>A very warm welcome to all....</u>








DISCLAIMER

8

This Investor Presentation has been prepared by SKP Bearing Industries Limited(SKPBIL) and does not constitute a prospectus or placement memorandum or an offer to acquire any securities. This presentation or any other documentation or information (or any part thereof) delivered or supplied should not be deemed to constitute an offer. No representation or warranty, express or implied is made as to, and no reliance should be placed on, the fairness, accuracy, completeness or correctness of such information or opinions contained herein. The information contained in this presentation is only current as of its date. Certain statements made in this presentation may not be based on historical information or facts and may be "forward looking statements", including those relating to the general business plans and strategy of SKPBIL its future financial condition and growth prospects, future developments in its industry and its competitive and regulatory environment, and statements which contain words or phrases such as 'will', 'expected to', 'horizons of growth', 'strong growth prospects', etc., or similar expressions or variations of such expressions. These forward-looking statements involve a number of risks, uncertainties and other factors that could cause actual results, opportunities and growth potential to differ materially from those suggested by the forward-looking statements. Further, no representation or warranty expressed or implied is made nor is any responsibility of any kind accepted with respect to the completeness or accuracy of any information. Also, no representation or warranty, express or implied, is made that such information remains unchanged in any respect as of any date or dates after those stated herein with respect to matters concerning any statement made in this Investor Presentation. SKPBIL may alter, modify or otherwise change in any manner the content of this presentation, without obligation to notify any person of such revision or changes. This presentation cannot be copied and disseminated in any manner. No person is authorized to give any information or to make any representation not contained in and not consistent with this presentation and, if given or made, such information or representation must not be relied upon as having been authorized by or on behalf of SKPBIL. This presentation is strictly confidential. The earlier versions of this presentation, were in draft form, and should not be circulated or referred to by any person.


Beginning 1991, Formed as a Partnership Firm in the name and style of "S K P Bearing Industries"







Product Range.





Range of production :

- Diameter: 1.25mm to 30.00mm
- *Length: 3.00mm to 100mm*

SKP PRODUCTS APPLICATIONS

BEARINGS





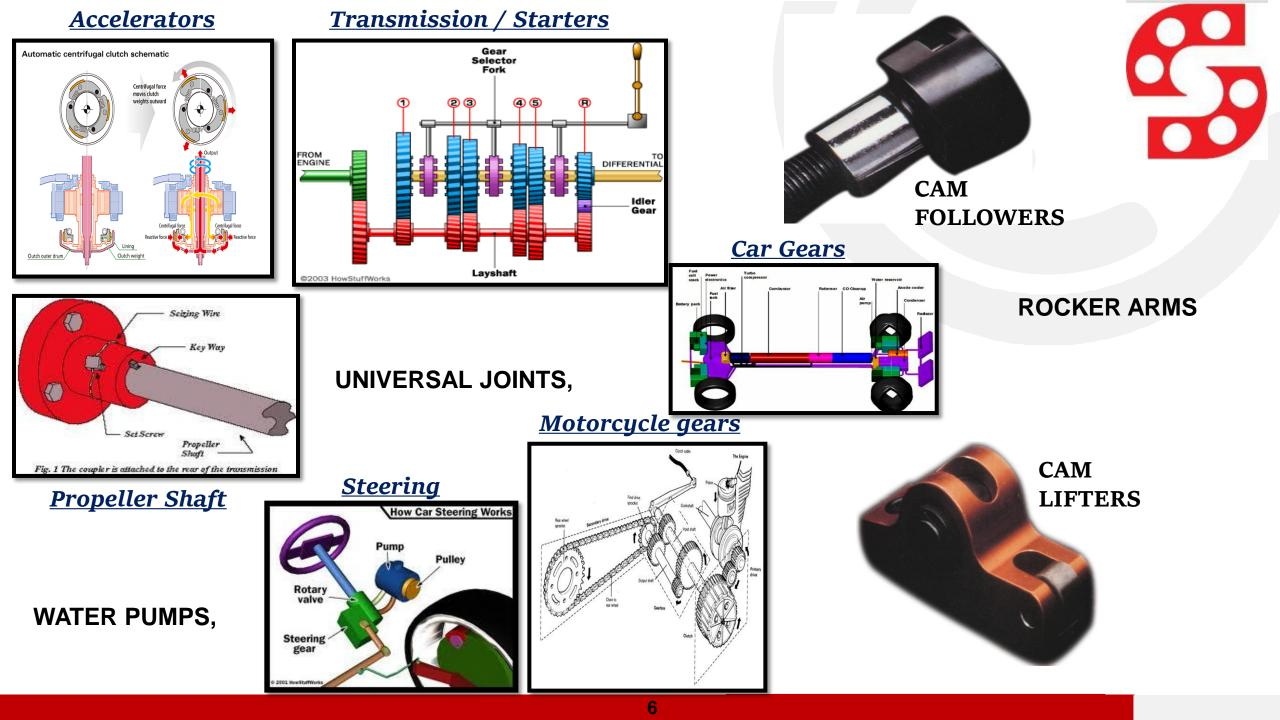


FOR VARIOUS APPLICATIONS.










Factory Outlook -Unit I






2004 & 2008 Third phase expansion, setting up of Manufacturing Unit at Survey No. 2127, Mulchand Road





2010, Windmill





Q 2014, Solar plant at Various location



2018, Ball Plant

- In February 2018, SKP took over an already existing ball manufacturing plant in Jaipur.
- The plant was run in the same location for 2 years. Later in 2020 the plant was shifted and consolidated with the Surendranagar plant.









Product Range.





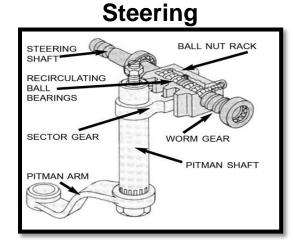
Balls of G5 grade from 3.968 mm to 22.225 mm

SKP PRODUCTS APPLICATIONS

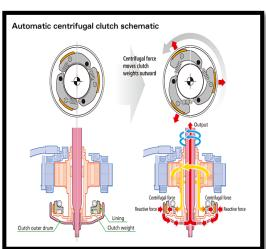
Seats








Accelerators

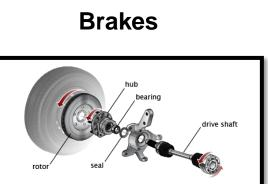


WATER PUMPS





Cycles



2020, Fourth Expansion



B

Address: Survey No. 2127, Mulchand Road, Wadhwan, Surendranagar, Gujarat

Total Facility



INSTALLED CAPACITY

UTILISED CAPACITY

Rollers: 600 MILLION PCS / ANNUM Balls: 360 MILLION PCS / ANNUM Rollers: 480 MILLION PCS / ANNUM Balls: 54 MILLION PCS / ANNUM

Rollers: 1320 TONES / ANNUM Balls: 960 TONES / ANNUM

Rollers: 1200 TONES / ANNUM Balls: 540 TONES / ANNUM



Quality Standards :

IATF 16949 Certified By TUV Seudland Date Of Issue : 3.12.20 Valid Till : 2.12.23









On January 07, 2022 Company had been converted into a public limited company and the name of our Company changed to "SKP Bearing Industries Limited"





Mr. S. K. Palshikar

Promoter, Chairman & Managing Director

He specialized in Production Engineering with Masters from IIT Bombay. He has knowledge and experience of more than 30 years in the field.



Mrs. S. S. Palshikar

Non-Executive Director

She is experienced in Finance and administration. She is a Presidential award winner for "Outstanding women Entrepreneur".



Non-Executive Director



He is a Practicing Chartered Accountant under his firm name M/s K.C. Parikh & Associates. He has around 35 years of experience in the field of audit, taxation, accounts and finance.

Mr. Kishor Parikh



Mr.Rajeev Lokare

Non-Executive Independent Director

He is Mechanical Engineer and has experience of around 40 years in operational excellence with the entire career focus on systems implementation and diversification for business development through expanding existing product, new product development and Joint Ventures. He has worked with various companies like Tata Motors Limited, TVS Motor Company Limited, Apollo Tyres Limited and many more.

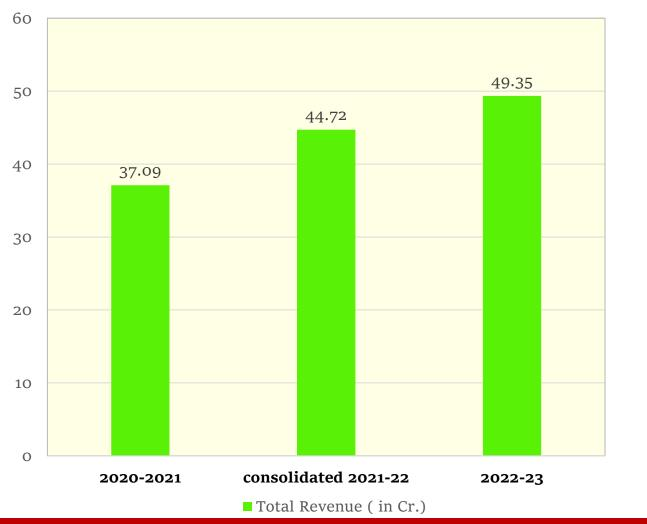


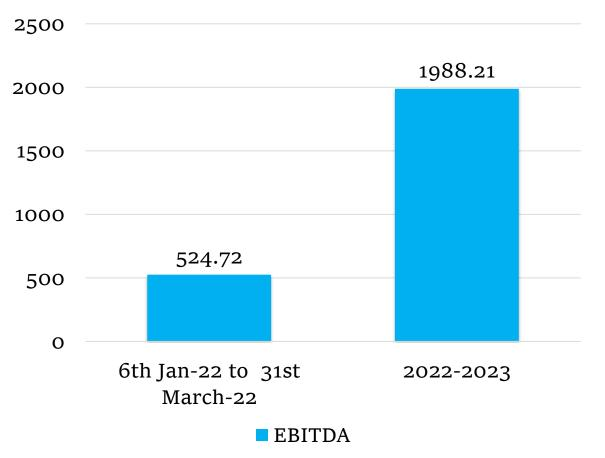
Financial Highlights

19

Financials Highlights :

Total Revenue (in Cr.)

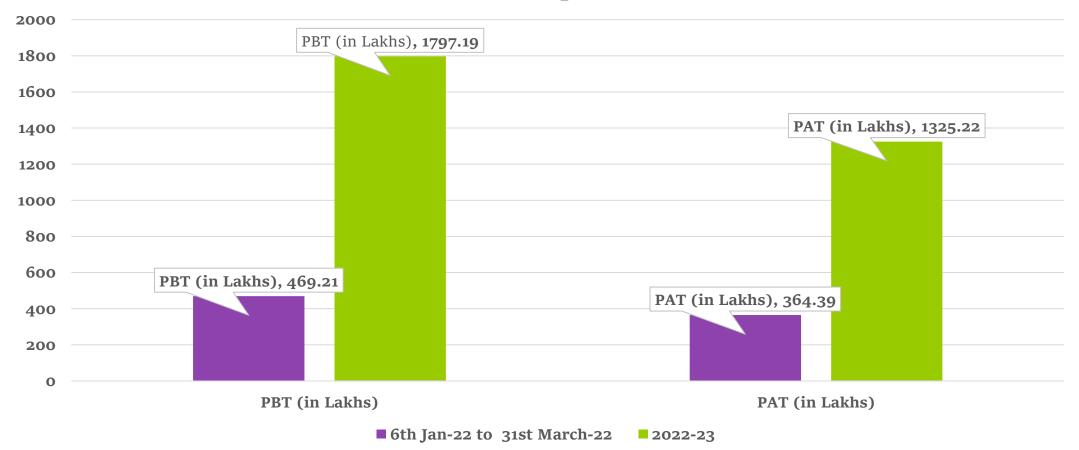




EBITDA (in lakhs)

Financials Highlights :

Profit comparison



SKP BEARING INDUSTRIES LIMITED CIN : L29305GJ2022PLC128492 BALANCE SHEET AS AT 31/03/2023

In₹ Particulars Note No. as at 31/03/2023 as at 31/03/2022 as at 31/03/2022 Particulars as at 31/03/2023 Note No. EQUITY AND LIABILITIES ASSETS Shareholders' funds Non-current assets Share capital 2.1 166000000 150000000 Property, Plant and Equipment and Intangible Assets Reserves and surplus 2.2 245892133 36439441 216805545 Property, Plant and Equipment 2.9 188613079 Money received against share warrants Intangible assets 411892133 186439441 Capital work-in-progress 3.0 75228638 16790490 Intangible assets under development Share application money pending allotment 292034183 205403569 Non-current liabilities 3500500 Non-current investments 3.1 16268629 Long-term borrowings 2.3 39912942 184080959 Deferred tax assets (net) 916176 Deferred tax liabilities (Net) 2.4 4090992 Long-term loans and advances 3.2 7440579 2490556 Other Long term liabilities Other non-current assets 3.3 28216 3357801 Long-term provisions 303003478 227520555 44003934 184997135 Current liabilities Current assets Short-term borrowings 2.5 142492 9390625 Current investments 2.6 Trade payables Inventories 3.4 52728785 44267501 Total outstanding dues of micro enterprises and small 1323810 1385941 3.5 109762079 Trade receivables 108805018 enterprises Total outstanding dues of creditors other than micro 17178326 Cash and cash equivalents 3.6 303894 2806442 7584543 enterprises and small enterprises 3.7 Short-term loans and advances 11896568 19779089 Other current liabilities 7299111 7953258 2.7 Other current assets 3.8 48376177 4137338 2.8 44231175 9565000 Short-term provisions 223067503 179795388 70174914 35879367 Accounting Policies and Notes on Accounts 1.0 TOTAL 407315943 526070981 TOTAL 526070981 407315943

In₹

BALANCE SHEET AS AT 31/03/2023

STATEMENT OF PROFIT AND LOSS FOR THE YEAR ENDED 31/03/2023

ln₹

	Particulars	Note No.	For the Year Ended	For the Year Ended
			31/03/2023	31/03/2022
Profit and loss:	Revenue from operations	3.9	487630270	96771760
From and 1055.	Other income	4.0	5884861	5964942
	Total Income		493515131	102736702
	Expenses			
	Cost of materials consumed	4.1	137907435	19059153
	Purchases of Stock-in-Trade	4.2	1133059	-
	Changes in inventories of finished goods	4.3	(1851171)	(2537807)
	work-in-progress and Stock-in-Trade			
	Employee benefits expense	4.4	36671497	7448835
	Finance costs	4.5	9077821	3386384
	Depreciation and amortization expense	4.6	10378378	2164748
	Other expenses	4.7	120479054	26294772
	Total expenses		313796073	55816085
	Profit before exceptional, extraordinary and prior period items and tax		179719058	46920617
	Exceptional items	4.8	-	-
	Profit before extraordinary and prior period items and tax		179719058	46920617
	Extraordinary Items	4.9	-	-
	Profit before prior period items and tax		179719058	46920617
	Prior Period Items	5.0	-	-
	Profit before tax		179719058	46920617
	Tax expense:	5.1		
	Current tax		44021552	9565000
	Deferred tax		3174816	916176
	Profit/(loss) for the period from continuing operations		132522690	36439441
	Profit/(loss) from discontinuing operations	5.2	-	-
	Tax expense of discontinuing operations		-	-
	Profit/(loss) from Discontinuing operations (after tax)		-	-
	Profit/(loss) for the period		132522690	36439441
	Earnings per equity share:	5.4		
	Basic		8	2
	Diluted		-	-

Accounting Ratios:

Ratios	6th Jan-22 to 31st March-22	2022-2023
Gross Profit margin/ PBT%	46%	36%
Net Profit margin/ PAT%	35%	27%
EBITDA %	51%	40%
EBIT %	49%	38%
Employee Costs %	7.25%	7.43%
Depreciation %	2.11%	2.10%
cash conversion cycle in days	247	172
current ratio	5.01	3.18
quick ratio	3.78	2.43

Key Strengths:

3.

Our products are manufactured with advanced technology. Many of these technologies are **developed in-house**.

6.

- Global presence with a wide customer base across various industries. **No dependency on any one cluster of industries only.** Presence in auto, textile, engineering, etc sectors
 - Well oiled team with **over 30 years of experience**. Supplying custom make products as per customer requirements
 - Impact of electricity is reduced by **self generation of electricity** by roof top solar and wind.
 - One of the players in manufacturing of multiple rolling elements in India under single roof. With flexible chain the develop new products.
 - Almost Debt free company





Road Map for the nearest <u>future</u>

26

3rd Unit where Ball will be a separate vertical.

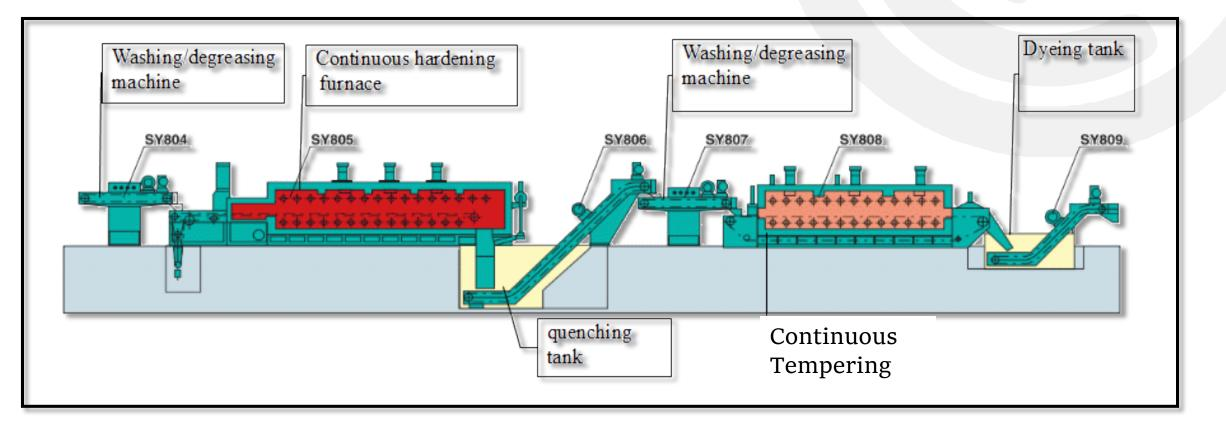


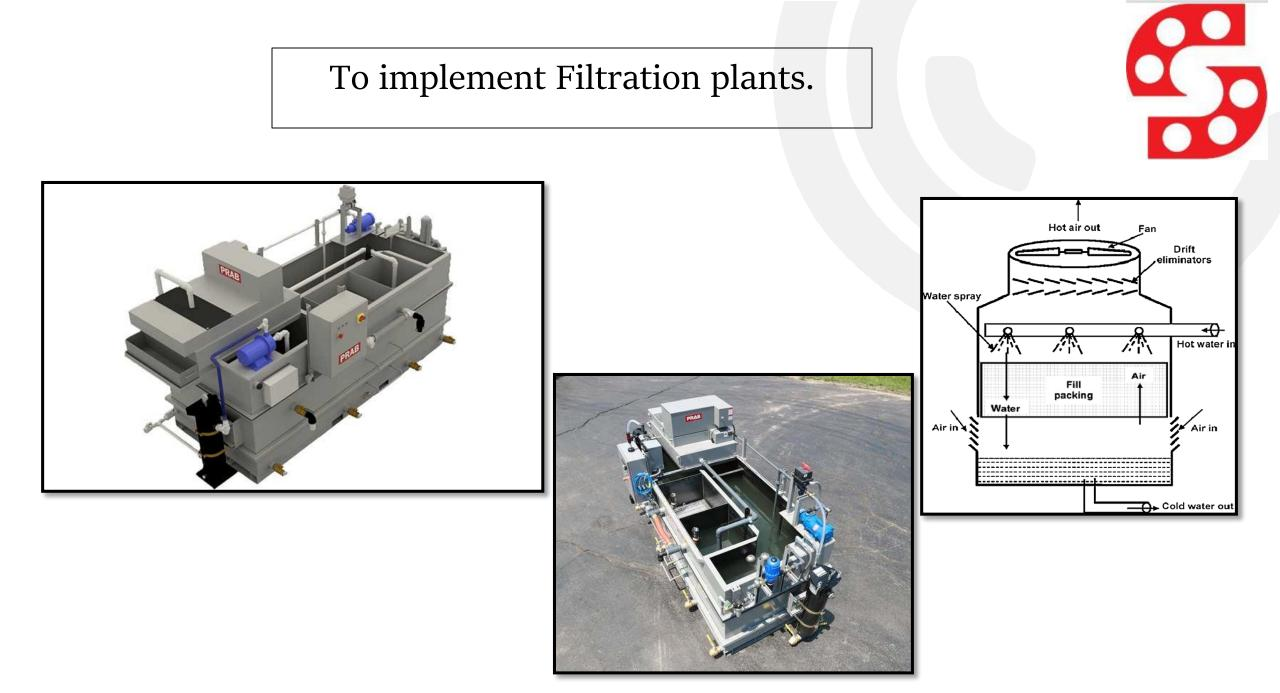



Expansion of infrastructure facility to increase ball manufacturing capacity by 2.5 times.



To install continuous furnaces.








Up gradation of ERP System






The ongoing project of ERP up gradation will enhance SKP Bearing Industries Limited operational efficiency and streamlining internal processes by up this gradation.

Solar Energy in PM Kusum Yojna.





SKP Bearing Industries Limited has obtained approval for PM Kusum Yojna to generate solar energy. This gives us an opportunity to diversify revenue streams and Contribute to environmental conservation.

Completion of Registered office building





Completion of Registered office building





SKP Bearing Industries Limited ongoing project of expansion activity for final process area has been done and put to use in this year.



➢ Welfare Activities

36

SKP Team





Employee welfare



SKP Quarters







Ganesh Yag (Family Get-together)







Environment welfare





Rain Water Harvesting



Awarded with Special National Award as "Outstanding Entrepreneurship" in Women General category. And subsequent special awards.











Shri Foundation

Sweet Distribution





Women Empowerment



Uniform Distribution



SSC Board Exam Mock Test



Science & Computer Lab





Restoration of Historical monument





Looking forward to your Association





SKP Bearing Industries Limited

Thank you